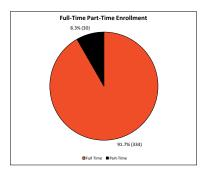
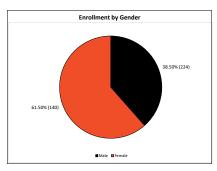
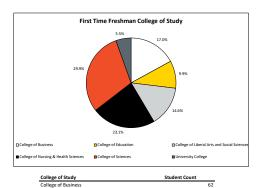
## Auburn University at Montgomery Fall 2024 First-Time Freshman Cohort





First Time Freshman E	nrollment by E	thnicity
US Non-Resident	30	8.29
Alaskan/American Indian	3	0.89
Asian	11	3.09
Black or African American	147	40.49
Hispanic/Latino	2	0.59
Two or more races	18	4.99
White	140	38.59
Unspecified	13	3.69
First Time Freshma	an IPEDS Age R	ange
17 and Under	23	6.39
18-19	293	80.59
20-21	24	6.69
22-24	12	3.39
25-29	4	1.19
30-34	3	0.89



First Time	Freshman State of Origin
	1 1 1 1 1 1 1 1 1 1 1 1 1 1 1 1 1 1 1 1

State of Origin	Student Count
Alabama	295
Foreign Country	30
Georgia	15
Florida	8
Tennessee	4
Kentucky	2
Connecticut	1
Indiana	1
Maryland	1
Minnesota	1
Missouri	1
Mississippi	1
North Carolina	1
Oklahoma	1
Texas	1
Wisconsin	1

Top Ten Feeder High School	
International High School	33
Wetumpka High School	21
Prattville High School	20
Holtville High School	16
Brewbaker Technology Magnet HS	8
Elmore County High School	8
Opelika High School	8
Park Crossing High School	8
Booker T Washington Magnet HS	7
Tallassee High School	7
Top Ten Alabama Feeder Counties	
Montgomery AL	90
Elmore AL	67
Autauga AL	34

Lee AL Russell AL Mobile AL Jefferson AL Chambers AL Escambia AL Talladega AL

College of Education College of Liberal Arts and Social Sciences	36 53
College of Nursing & Health Sciences	84
College of Sciences	109
University College	20
First Time Freshman Range of ACT	Scores
57	


First Time Fresh	man Country o	of Origin
-	- 49	1
334		3, 50
	1	A Comment
	81	-

Country of Origin	Student Count	
United States of America		33
Vietnam		
India		
United Kingdom		
Austria		
Bangladesh		
Finland		
Pakistan		
Congo		
Germany		
Ireland		
Spain		

Top Te	n Majors
Major	Student Count
Pre-Nursing	79
Mathematics	30
General Business	29
Biology	27
Kinesiology	22
Computer Science	21
Exploratory	20
Psychology	15
Criminal Justice	14
Elementary Education	13

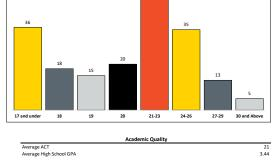
35-39

40-49 50-64



0.5%

0.3% 0.5% 19.0%





## AUBURN UNIVERSITY AT MONTGOMERY

OFFICE OF INSTITUTIONAL EFFECTIVENESS